

ETS-LINDGREN ACOUSTIC RESEARCH LABORATORY OFFICIAL LABORATORY REPORT ARL-SA6266/ARL-SA6269 Revision 0

Subject:	Sound Absorption Test					
Date:	17 February 2015					
Contents:	Sound Absorption Data, One-third Octave bands Sound Absorption Coefficients, One-third Octave bands Sound Absorption Average (SAA) Noise Reduction Coefficient (NRC)					
on						
6213 TANGLE, 100% XOREL, Unbacked Type A Mounting, Specimen Plan Area 64 ft ²						
for						
Carnegie						

ETS-LINDGREN ACOUSTIC RESEARCH LABORATORY is NVLAP-Accredited for this test procedure under Lab Code 100286-0

National Institute of Standards and Technology



National Voluntary Laboratory Accreditation Program

- > Certified copies of the Report carry a Raised Seal on every page.
- > Reports may be reproduced freely *if in full and without alteration*.
- Results apply **only** to the unit tested and do not extend to other same or similar items.
- The term NVLAP or the NVLAP logo does not denote product certification, approval, or endorsement by NVLAP, NIST, or any agency of the U.S. Government.

1600-6-6302, Effective Date 23 May 2014

INTRODUCTION

"The sound absorption coefficient is a property of the material composing the surface. It is ideally defined as the fraction of the randomly incident sound power absorbed by the surface." [ASTM C 423]

APPLICABLE STANDARDS

ASTM C 423–09a	"Standard Test Method for Sound Absorption and Sound Absorption Coefficients by
	the Reverberation Room Method"
ASTM E 795-05(2012)	"Standard Practices for Mounting Test Specimens during Sound Absorption Tests"
ANSI S1.11-2004 (R2009)	"Octave-Band and Fractional-Octave Band Analog and Digital Filters"

TEST SPECIMEN

The test specimen consisted of a 2438 mm in length by 2438 mm in width [96 by 96 inches] fabric application that was manufactured, submitted for test, and designated "6213 TANGLE, 100% XOREL, Unbacked, Type A Mounting" by Carnegie of Rockville Center, NY. Quoted test specimen weight on a 1473 mm [58 inches] wide roll was 0.53 kg/m [19.92 ounces per linear yard].

In order to test the acoustic characteristics of the fabric for a specific application, two (2) separate absorption tests were conducted. As a basis, one (1) layer of Johns Manville Spin-Glas[®] Board, density 48 kg/m³ [3.0 pounds per cubic foot] was placed on the Reverberation Room floor in a Type A Mount. The dimensions of this specimen's component were 2438 mm in length by 2438 mm in width by 52 mm in depth [96 by 96 by 2 inches]. This component served as the underlayment for the fabric application. This underlayment was tested with (Test Number ARL-SA6269) and without (Test Number ARL-SA6266) the fabric application installed. The plan area for both tests was 5.95 m² [64 ft²].

The weight of the fabric tested was 2.5 kg [5.4 pounds]. The overall weight of the fabric application plus underlayment was 18.8 kg [41.4 pounds].

TEST SPECIMEN MOUNTING

The test specimen was tested in a **Type A Mounting** in accordance with ASTM 795-05(2012) requirements. Edges of the test specimen were flashed with sheet metal and taped to the Reverberation room floor. Metal tape sealed the top of the flashing to the top of the underlayment. Duct tape sealed the fabric application to the external vertical flashing leg. Interior joints of the underlayment specimen were not sealed.

DESCRIPTION OF TEST

The decay rate of sound [which is directly related to sound absorption] is measured upon terminating a steady-state broadband pink noise signal in the 408-m³ reverberation chamber. Ten (10) ensemble averages containing twenty (20) decays each are measured with both the test specimen inside of and removed from the chamber. These decays were averaged using a linear averaging algorithm and analyzed using ASTM C423-09a required methods to determine sound absorption present in the reverberation chamber. The difference between these two (2) sound absorption tests (with and without the test specimen) at a given frequency is defined as the sound absorption of the specimen. The Sound Absorption Coefficient is the sound absorption per unit area of the test specimen. Sound Absorption Average (SAA) is the average of sound absorption coefficients for twelve (12) one-third-octaves with mid-band frequencies from 200 Hz through 2500 Hz inclusive. Noise Reduction Coefficient (NRC) is a four-frequency average of the Sound Absorption Coefficient. A rotating microphone boom and a Norsonic 840 Dual Channel Real Time Analyzer, computer controlled using custom software, are used for all measurements. Measurements are made in one-third octaves with mid-band frequencies from 100 Hz to 5000 Hz. The test was conducted in strict accordance with ASTM C423–09a. A reverberation room qualification report for testing to this

standard is available on request. These tests took place at **ETS-LINDGREN ACOUSTIC RESEARCH LABORATORY**, Cedar Park, TX, on 11 February 2015.

SOUND ABSORPTION DATA

Measured Sound Absorption and Sound Absorption Coefficients of the test specimens at the preferred one-third octave mid-band frequencies are provided in the tables below and then presented graphically.

ARL-SA6266

Carnegie – Johns Manville Spin-Glas[®] Board <u>WITHOUT</u> 6213 TANGLE, 100% XOREL Unbacked, Thickness - 2", Specimen Plan Area 64 ft² Type A Mounting

,		Type A Mount	U		
One-third Octave	Sound Absorption		-	- •	Reproducibility**
Mid-band Frequency (Hz)	(Sabins)	Notes	Coefficient	(+/-)	(+/-)
100	0.59		0.10	0.15	0.27
125	1.48		0.25	0.11	0.22
160	2.80		0.47	0.11	0.23
200	3.60		0.60	0.09	0.17
250	4.55		0.76	0.07	0.15
315	5.91		0.99	0.09	0.22
400	6.62		1.11	0.14	0.16
500	7.00		1.18	0.09	0.14
630	7.16		1.20	0.06	0.14
800	6.82		1.15	0.07	0.14
1000	6.59		1.11	0.06	0.12
1250	6.38		1.07	0.05	0.13
1600	6.19		1.04	0.05	0.14
2000	6.03		1.01	0.05	0.13
2500	6.05		1.02	0.06	0.14
3150	5.80		0.98	0.08	0.15
4000	5.93		1.00	0.11	0.16
5000	5.79		0.97	0.15	0.21
Sound Absorption Average (SAA)			1.02	0.03	0.08
Noise Reduction Coefficient (NRC)			1.00	NA	NA

Notes: [a] due to the very low absorption of the specimen tested, actual absorption values cannot be determined within repeatability values given. The result for this band should be considered inconclusive.

Repeatability** values are those values below which the absolute difference between two (2) single test results in the <u>same</u> laboratory that are obtained with the same method on identical test material under the same conditions in a Type A Mounting. Values are based on Round Robin testing between 16 laboratories. Repeatability values represent the probability of 95% that single tests lay within this absolute range. *Reproducibility** values are those values below which the absolute difference between two (2) single test results from <u>different</u> laboratories that are obtained with the same method on identical test material in a Type A Mounting. Values are based on Round Robin testing between 16 laboratories. Reproducibility values represent the probability of 95% that single tests <u>between</u> laboratories lay within this absolute range.

During the test ARL-SA6266, environmental conditions in the reverberation chamber were 22.3C, 62.6% relative humidity, and 101.5 kPa barometric pressure. Temperature and relative humidity conditions remained within strict limits imposed by the laboratory.

Unbacked, Specimen Thickness - 2", Specimen Plan Area 64 ft ² Type A Mounting							
One-third Octave	Sound Absorption		Sound Absorption	Repeatability*	Reproducibility**		
Mid-band Frequency (Hz)	(Sabins)	Notes	Coefficient	(+/-)	(+/-)		
100	1.08		0.18	0.15	0.27		
125	1.53		0.26	0.11	0.22		
160	2.96		0.50	0.11	0.23		
200	4.06		0.68	0.09	0.17		
250	5.01		0.84	0.07	0.15		
315	6.38		1.07	0.09	0.22		
400	6.94		1.17	0.14	0.16		
500	7.26		1.22	0.09	0.14		
630	7.34		1.23	0.06	0.14		
800	6.94		1.17	0.07	0.14		
1000	6.74		1.13	0.06	0.12		
1250	6.41		1.08	0.05	0.13		
1600	6.16		1.04	0.05	0.14		
2000	5.92		1.00	0.05	0.13		
2500	6.13		1.03	0.06	0.14		
3150	5.86		0.99	0.08	0.15		
4000	5.87		0.99	0.11	0.16		
5000	5.62		0.94	0.15	0.21		
Sound Absorption Average (SAA)			1.06	0.03	0.08		
Noise Reduction C	1.05	NA	NA				

ARL-SA6269

Carnegie – Johns Manville Spin-Glas[®] Board WITH 6213 TANGLE, 100% XOREL

Notes: [a] due to the very low absorption of the specimen tested, actual absorption values cannot be determined within repeatability values given. The result for this band should be considered inconclusive.

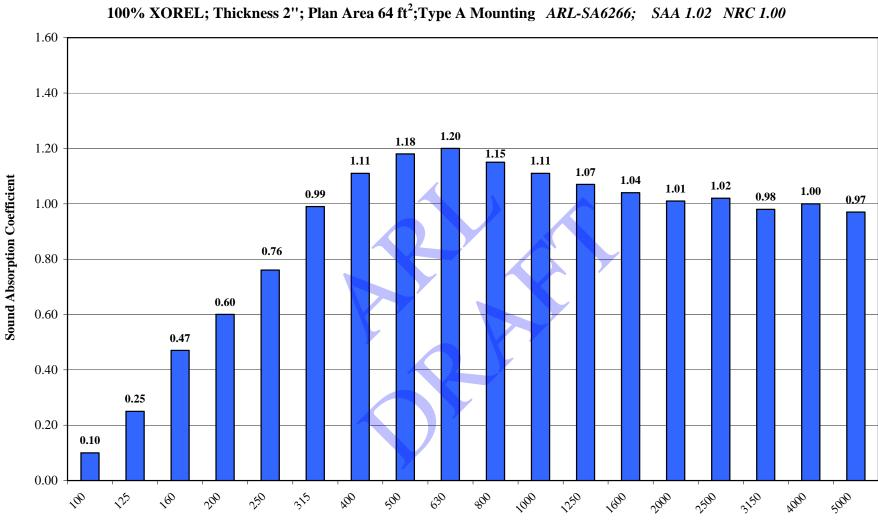
*Repeatability values are those values below which the absolute difference between two (2) single test results in the same laboratory that are obtained with the same method on identical test material under the same conditions in a Type A Mounting. Values are based on Round Robin testing between 16 laboratories. Repeatability values represent the probability of 95% that single tests lay within this absolute range. ****Reproducibility** values are those values below which the absolute difference between two (2) single test results from different laboratories that are obtained with the same method on identical test material in a Type A Mounting. Values are based on Round Robin testing between 16 laboratories. Reproducibility values represent the probability of 95% that single tests between laboratories lay within this absolute range.

During the test ARL-SA6269, environmental conditions in the reverberation chamber were 22.2C, 64.1% relative humidity, and 101.4 kPa barometric pressure. Temperature and relative humidity conditions remained within strict limits imposed by the laboratory.

Respectfully Submitted,

Michael C. Black Laboratory Technical Director

1600-6-6302, Effective Date 23 May 2014



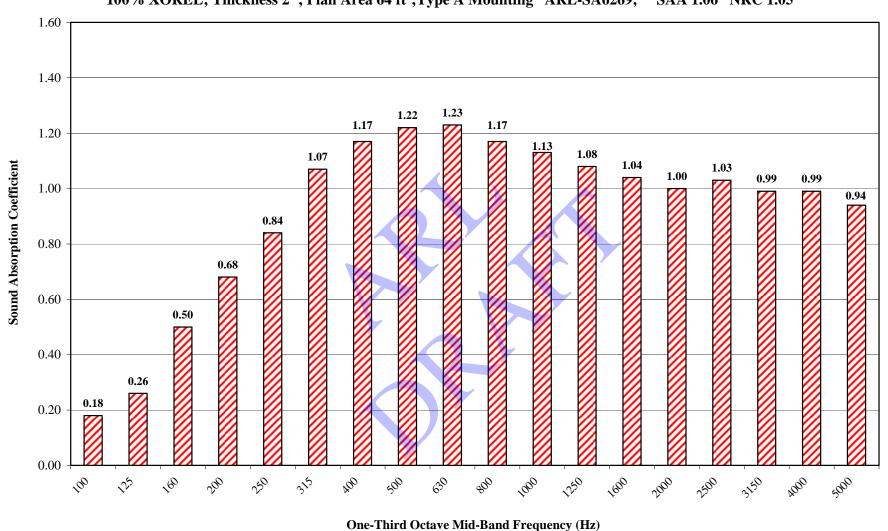
Carnegie Johns Manville Equipment Spin-Glas Board[®] <u>WITHOUT</u> 6213 TANGLE;

One-Third Octave Mid-Band Frequency (Hz)





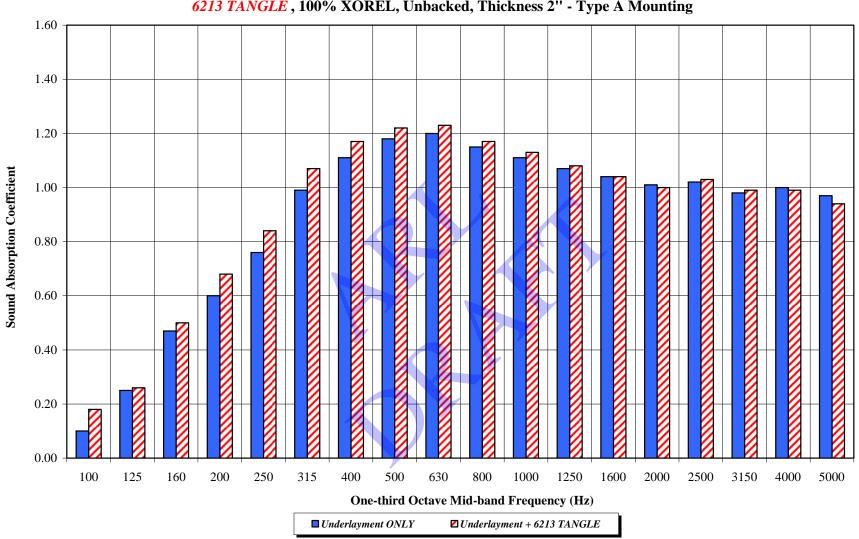
1600-6-6302, Effective Date 23 May 2014



Carnegie Johns Manville Equipment Spin-Glas Board[®] <u>WITH</u> 6213 TANGLE; 100% XOREL; Thickness 2''; Plan Area 64 ft²; Type A Mounting ARL-SA6269; SAA 1.06 NRC 1.05







Carnegie Johns Manville Spin-Glas Board[®] WITH (ARL-SA6269) and WITHOUT (ARL-SA6266) 6213 TANGLE, 100% XOREL, Unbacked, Thickness 2'' - Type A Mounting





1600-6-6302, Effective Date 23 May 2014